



## **BigToys**

A PAYCORE Company

# the Bigdifference

When children arrive at a BigToys playground they know they have discovered something specual.

Unlike typical post and platform play structures, BigToys playgrounds boast distinct architectural details that evoke qualities of custom craftsmanship with covered hardware that provides a clean-finished appearance.

#### Table of Contents

Sustainability	BT2
Materials	BT3
The BigToys Difference	BT4 - BT5

#### School Age Structures BT6 - BT27

Quick Picks	BT28 - BT31
Navigator	

#### **Independent Play** BT44 - BT60

Dynamic Motion BT45 - BT47

Climbing	BT48 - BT49
Nature Rocks	BT50 - BT51
Netted Boulders	BT52
Nets	BT53
Overhead	BT54 - BT55
Traversing	BT56 - BT57
Swings	BT58- BT59
Social Play	BT60
Surfacing Accessories	BT61



200 N. Rufe Snow Dr., Ste. 209 Keller, TX 76248

855.585.4636


www.theplaygrounddepot.com





When it comes to sustainability and creating environmentally friendly products, **BigToys** has led the charge since before being green was trendy.

Since its inception in 1970, BigToys has utilized recycled materials, a practice we continue to implement today.



#### Not only do we choose earth friendly materials,

we also implement green practices that improve the environmental sustainability of our manufacturing process. We are proud that our manufacturing facility in Fort Payne, Alabama is ISO 14001 certified. This certification specifies the requirements of our environmental management system (EMS).

**BigToys** offers the exclusive option to choose whether your structure is made from conditioned wood or recycled metal and plastic.



Conditioned Wood



Recycled Metal and Plastic



# Big choices



- Forest Stewardship Council





## **BigToys**

A PAYCORE Company







RESPONSIBLE SOURCES

PATENTED MARQUEE

UNIQUE COLOR







COMPLEMENTS ANY

HIGH RECYCLED CONTENT

MADE TO ORDER







PHYSICAL PLAY

SOCIAL 6' WOOD A

BigToys structures are designed to build confidence, encourage social interaction, and develop essential cognitive and gross motor skills. Our unique play activities integrate physical fitness and problem solving to promote **teamwork**, **critical thinking**, **and creativity**.



## **6" diameter** finger-jointed Norwegian Pine upright posts - largest in the industry



**Covered hardware** for a clean-finished look



**Smooth wood finish** for tender hands



**Distinct architectural details** that evoke qualities of custom craftsmanship

### For more than 40 years,

BigToys has been dedicated to designing commercial playgrounds that **foster** imagination, **preserve** the environment, and **build** strong communities. Our commitment to those values has made BigToys an industry leader in providing developmentally appropriate and engaging play experiences for kids around the world.







## School Age Big Toys | 5-12

As you can tell by now, BigToys does things BIGGER! Our structures designed for children ages 5-12 go beyond putting some decks and climbers together. Every structure is evaluated and designed to promote not just physical play, but also social play. BigToys structures include areas for children to build strength and endurance, as well as areas that allow peers to interact socially at their own pace. Turn the page to see a variety of structures that can be customized specifically for you!







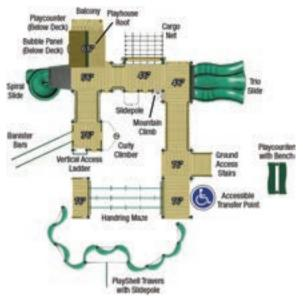






Conditioned Wood	BT-5518
Recycled Metal & Plastic	MBT-5518
Age	5-12
Color	Custom
Capacity	66-72
Fall Height	7'0" / 213 cm
Activities	14 Events
ASTM Use Zone	46'0" x 49'6" / 1402 cm x 1509 cm

#### TOP VIEW



Doral City Park | Doral, Florida



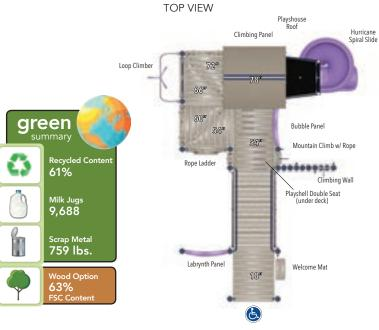








Conditioned Wood	BT-804
Recycled Metal & Plastic	MBT-804
Age	5-12
Color	Coastal
Capacity	30-34
Fall Height	8'0" / 244 cm
Activities	9 Events
ASTM Use Zone	29'0" x 33'6"/ 884 cm x 1006 cm



Life Church | Bartlesville, Oklahoma







Conditioned Wood	BT-806
Recycled Metal & Plastic	MBT-806
Age	5-12
Color	Coastal
Capacity	35-39
Fall Height	8'6" / 260 cm
Activities	11 Events
ASTM Use Zone	29'0" x 31'6" 884 cm x 945 cm

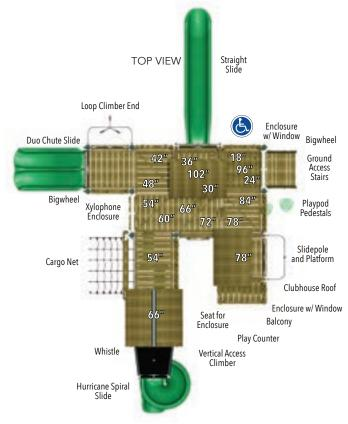


When space is a key consideration, a smaller footprint design that packs multi-level platforms, climbers, and social spaces is a great solution. Ideal for pocket parks, schools, or an urban location, the CEDAR design adds a high level of sophistication and architectural aesthetic, attracting multiple generations to the play space.



Conditioned Wood	BT-807
Recycled Metal & Plastic	MBT-807
Age	5-12
Color	Woodland
Capacity	55-60
Fall Height	8'6" / 260 cm
Activities	16 Events
ASTM Use Zone	50'6" x 37'0" 1540 cm x 1128 cm





These BigToys play structures incorporate authentic treehouse elements such as higher platforms, challenging climbers, and playhouse roofs to evoke the look and feel of a backyard hideout. The Pine design is a nostalgic beacon that invites neighborhood children and families to engage in active, joyful play!

BigToys A PLAYCORE COMPANY

To view all BigToys and Earlyworks color palettes, please turn to page **EW48**. 

••• WARNING: Installation over a hard surface such as concrete, asphalt, or packed earth may result in serious injury from falls.

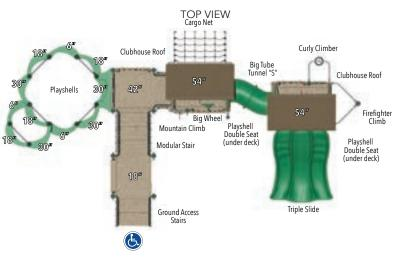








Conditioned Wood	BT-1118-1
Recycled Metal & Plastic	MBT-1118-1
Age	5-12
Color	Woodland
Capacity	38-42
Fall Height	5′5″ / 165 cm
Activities	10 Events
ASTM Use Zone	46'0" x 31'6" / 1402cm x 960cm



The BigToys design philosophy combines physical and social interaction during play. How do we do this? By adding multi-rider slides, cozy spots, and of course - PlayShells! Creating a small amphitheater of various levels of climbing can stimulate cognitive route planning, balance, and coordination.

To view all BigToys and Earlyworks color palettes, please turn to page **EW48**.

WARNING: Installation over a hard surface such as concrete, asphalt, or packed earth may result in serious injury from falls.

Recycled Co

Milk Jugs 12,056

Scrap Metal 3,354 lbs

A PLAYCORE Company









Maximizing a linear space, the LEGEND incorporates a unique Clubhouse roof with a Spiral Slide on one side with a PlayPod Traverse on the opposite end. The split platform architecture allows for a wide variety of play events that are suitable for schools, parks, faith-based environments, or multi-family communities.



Smith Park | Vancouver, British Columbia

#### **TOP VIEW**



Conditioned Wood	BT-4805
Recycled Metal & Plastic	MBT-4805
Age	5-12
Color	Baja
Capacity	44-48
Fall Height	6'5"/ 169 cm
Activities	12 Events
ASTM Use Zone	42'0" x 24'0" / 1280 cm x 732 cm

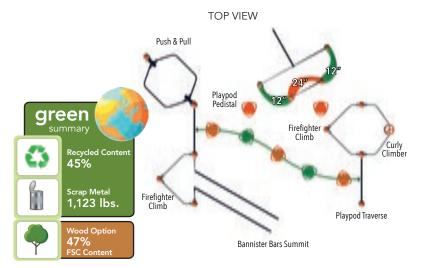




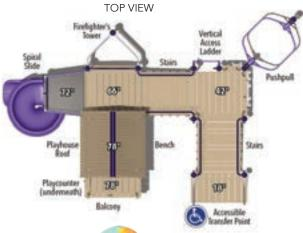
Rainier

Conditioned Wood	BT-900
Recycled Metal & Plastic	MBT-900
Age	5-12
Color	Baja
Capacity	20-25
Fall Height	6′5″/ 196 cm
Activities	9 Events
Accessibility	Ground level play activities
ASTM Use Zone	32'0" x 27'6" 975 cm x 838 cm

Chestnut Hill Academy | Bellevue, Washington







green
summary

Recycled Content
75%

Milk Jugs
13,328

Scrap Metal 1,131 lbs.



Wood Option 85% FSC Content



Conditioned Wood	BT-2900
Recycled Metal & Plastic	MBT-2900
Age	5-12
Color	Coastal
Capacity	19-21
Fall Height	6'6" /198 cm
Activities	5 Events
Accessibility	Ground level play activities
ASTM Use Zone	27'0" x 34'6" 823 cm x 1036 cm

BigToys°

To view all BigToys and Earlyworks color palettes, please turn to page **EW48**.

• WARNING: Installation over a hard surface such as concrete, asphalt, or packed earth may result in serious injury from falls.







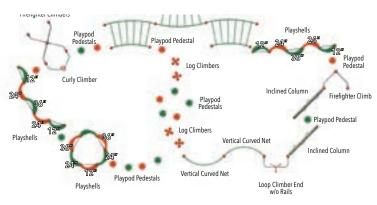


Traditional playground structures are great, but we discovered that deckless systems offer a very different type of experience. First, continuous movement is required to navigate all of the elements, and secondly, the absence of decks provides unrestricted access, prompting kids to create fun and challenging games.



Will Rogers Park | Stillwater, Oklahoma

#### TOP VIEW



Recycled METAL & PLASTIC METAL & PLASTIC	na Loa
Conditioned Wood	BT-916
Described Motel 9 Plactic	MDT 014

Conditioned Wood	BT-916
Recycled Metal & Plastic	MBT-916
Age	5-12
Color	Baja
Capacity	86-90
Fall Height	6′11″ / 211 cm
Activities	40 Events
Accessibility	Ground level play activities
ASTM Use Zone	65'0" x 38'6" 1981 cm x 1177 cm





To view all BigToys and Earlyworks color palettes, please turn to page **EW48**. WARNING: Installation over a hard surface such as concrete, asphalt, or packed earth may result in serious injury from falls.

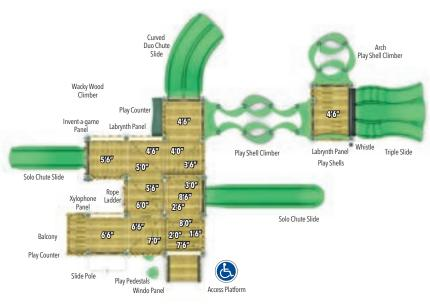


## Conundrum

Conditioned Wood	BT-222
Recycled Metal & Plastic	MBT-222
Age	5-12
Color	
Material	
Capacity	
Fall Height	8'6" / 259 cm
Activities	19 Events
ASTM Use Zone	54'6" x 39'5" 1661 cm x 1201 cm



TOP VIEW



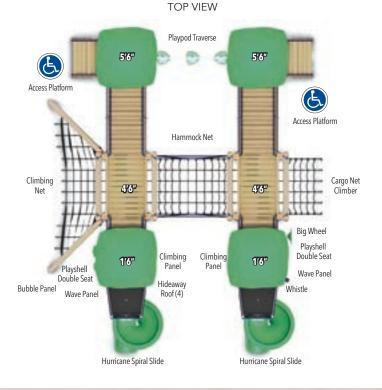
Wood Option 53%
FSC Content



### **Continuum**

Conditioned Wood	BT-223
Recycled Metal & Plastic	MBT-223
Age	5-12
Color	Baja
Capacity	50-60
Fall Height	5'6" / 168 cm
Activities	15 Events
ASTM Use Zone	36'7" x 40'6" 1113cm x 1234 cm







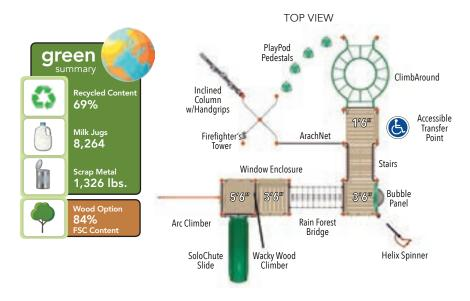
To view all BigToys and Earlyworks color palettes, please turn to page **EW48**.

WARNING: Installation over a hard surface such as concrete, asphalt, or packed earth may result in serious injury from falls.



## **Achiever**

Conditioned Wood	BT-2610
Recycled Metal & Plastic	MBT-2610
Age	5-12
Color	Baja
Capacity	50-55
Fall Height	6′1″/ 186 cm
Activities	12 Events
ASTM Use Zone	41'0" x 41'6" 1250 cm x 1265 cm





**Pinnacle** 

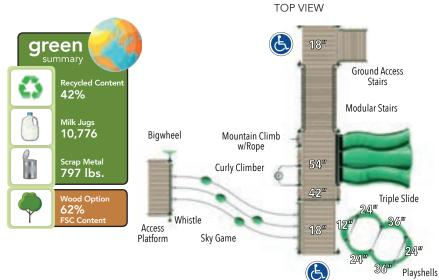
**Conditioned Wood** BT-3416-1 Recycled Metal & Plastic MBT-3416-1 5-12 Woodland 31-34

Capacity 5'5"/ 165 cm Fall Height **Activities** 6 Events

Age

Color

**ASTM Use Zone** 40'0" x 37'0" 1219 cm x 1128 cm \*Modified placement of Playshell Traverse shown





(855) 585-4636 | sales@theplaygrounddepot.com



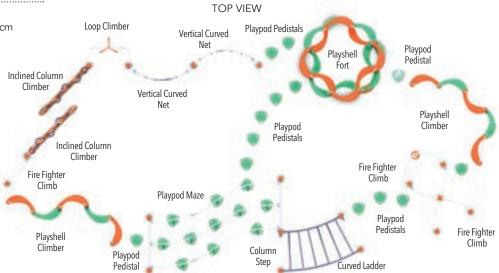


<b>Conditioned Wood</b>	BT-217
Recycled Metal & Plastic	MBT-217
Age	5-12
Color	Baja
Capacity	40-50
Fall Height	9'0" / 274 cm
Activities	11 Events
ASTM Use Zone	63'0" x 38'0"

ASTM Use Zone 1920 cm x 1158 cm









### **Sundial**

<b>Conditioned Wood</b>	BT-218
Recycled Metal & Plastic	MBT-218
Age	5-12
Color	Woodland
Capacity	75-80
Fall Height	9'0" / 274 cm
Activities	28 Events
ASTM Use Zone	63′6″ x 47′0″

1935 cm x 1433 cm





TOP VIEW Column Step Column Step Vertical Curved Net Handring Traverse Triple Slide Turning Bar Vertical Curved Ne Playshell Double Seat Playpod Pedistals Playshell Arch 46" Clubhouse Roof diline esting Playshell Arch Climbing Wall Cargo Net Climber Hammock Playshell Double Seat Rope Ladder Play Counter Xylophone 4'6" 4'0" 430 3767 Clubhouse Roof 46" 50" 30° 86° 276° Curved Duo Chute Slide Arch Bridge 66º Rope Ladder 6°0° Clubhouse Roof Solo Chute Slide 8'0" Cargo Net Climber Wacky Wood Climber 7'0" 9'0" 1'0" 7'6" Clubhouse Roof Curved Solo Chute Slide Playpod Pedistals Access Platform





## Quick Picks



BigToys offers structures to meet any budget. Visit **bigtoys.com** to find top views and specification information for these structures.



To view all BigToys and Earlyworks color palettes, please turn to page **EW48**. WARNING: Installation over a hard surface such as concrete, asphalt, or packed earth may result in serious injury from falls.



#### **Archway**

Conditioned Wood	BT-221	
Recycled Metal and Plastic	MBT-221	
Age	5-12	
Color	Coastal	
Capacity	45-55	•••
Fall Height	5'6" / 168 cm	•••
Activities	16 Events	•••
	20/44# 44/0# / 440/ 4055	•••

#### **Overpass**

Conditioned Wood	BT-220
Recycled Metal and Plastic	MBT-220
Age	5-12
Color	Woodland
Capacity	30-40
Fall Height	6'6" / 173 cm
Activities	12 Events
ASTM Use Zone	31'11" x 24'10" / 973 cm x 757 cm





#### **Bridge Station**

Dirage Station	
Conditioned Wood	BT-225
Recycled Metal and Plastic	MBT-225
Age	5-12
Color	Woodland
Capacity	45-55
Fall Height	7'6" / 229 cm
Activities	15 Events
ASTM Use Zone	49'10" x 39'2" / 1519 cm x 1194 cm

#### Kingdom

3	
Conditioned Wood	BT-216
Recycled Metal and Plastic	MBT-216
Age	5-12
Color	Woodland
Capacity	45-55
Fall Height	5'6" / 168 cm
Activities	12 Events
ASTM Use Zone	44'9" x 42'7"
	1364 cm x 1298 cm



\$30,000 \$40,000

## Quick Picks



BigToys offers structures to meet any budget. Visit **bigtoys.com** to find top views and specification information for these structures.



To view all BigToys and Earlyworks color palettes, please turn to page **EW48**.

WARNING: Installation over a hard surface such as concrete, asphalt, or packed earth may result in serious injury from falls.



## NAVIGATOR Series | 5-12

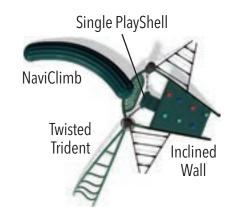
**BigToys Navigator Series** challenges children to play without limits. With no defined entrypoint, children will constantly find new ways to engage in play with their peers. As they learn to Navigate the industrial-looking systems, they explore their creativity and build physical and social skills. All Navigator structures feature 5" steel uprights made with recycled metal.



### **North Star**

Model Number	BT-402
Age	5-12
Color	Woodland
Capacity	12-14
Fall Height	8′ / 244 cm
Activities	6 Events
Accessibility	Ground level play activities
ASTM Use Zone	27′3″ x 26′3″ / 831 cm x 800 cm

TOP VIEW









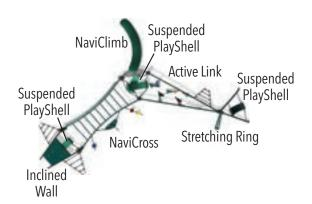
Calvin Leete School | Gulford, Connecticut



## Trek

Model Number	BT-412
Age	5-12
Color	Woodland
Capacity	34-45
Fall Height	8' / 244 cm
Activities	8 Events
Accessibility	Ground level play activities
ASTM Use Zone	42'8" x 37'10"/ 752 cm x 1220 cm

TOP VIEW







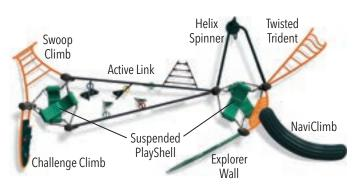




### **Peak Adventure**

Model Number	BT-409
Age	5-12
Color	Baja
Capacity	30-40
Fall Height	8' / 244 cm
Activities	9 Events
Accessibility	Ground level play activities
ASTM Use Zone	24'8" x 40'/ 752 cm x 1220 cm

#### TOP VIEW



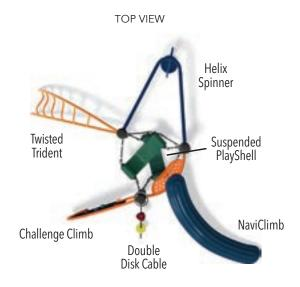




Highland Park School | Stillwater, Oklahoma

## Columbus

Model Number	BT-404
Age	5-12
Color	Coastal
Capacity	15-20
Fall Height	8'/ 244cm
Activities	6 Events
Accessibility	Ground level play activities
ASTM Use Zone	31'2" x 24'9" / 950 cm x 754 cm

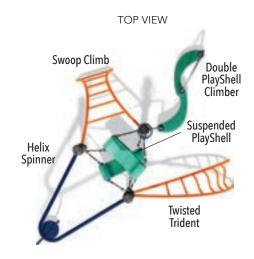




**Buchanan Elementary School** | Branson, Missouri

### Seeker

Model Number	BT-403
Age	5-12
Color	Baja
Capacity	10-12
Fall Height	8'/ 244cm
Activities	5 Events
Accessibility	Ground level play activities
ASTM Use Zone	21′9″ x 25′2″ / 663cm x 767cm







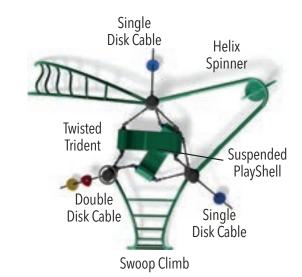




### Nina

Model Number	BT-407
Age	5-12
Color	Woodland
Capacity	12-14
Fall Height	8′ / 244 cm
Activities	7 Events
Accessibility	Ground level play activities
ASTM Use Zone	23'0" x 25'0" / 701cm x 762 cm

#### TOP VIEW



Center Montessori School | Bradenton, Florida





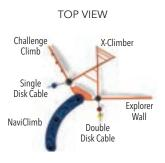


## Magellan •

Model Number	BT-408
Age	5-12
Color	Woodland
Capacity	15-20
Fall Height	8' / 244 cm
Activities	6 Events
Accessibility	Ground level play activities
ASTM Use Zone	29'10" x 25'6" / 909 cm x 777 cm

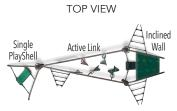
### Global ▼

Model Number	BT-410
Age	5-12
Color	Baja
Capacity	8-12
Fall Height	8'/ 244cm
Activities	6 Events
Accessibility	Ground level play activities
ASTM Use Zone	27'1" x 26'11" / 856 cm x 820 cm









### **Pinta**

Model Number	BT-405
Age	5-12
Color	Woodland
Capacity	15-20
Fall Height	8' / 244 cm
Activities	6 Events
Accessibility	Ground level play activities
ASTM Use Zone	35′6″ x 22′7″ / 1083 cm x 680 cm

## Voyage

Model Number	BT-401
Age	5-12
Color	Ваја
Capacity	20-24
Fall Height	8'/ 244cm
Activities	8 Events
Accessibility	Ground level play activities
ASTM Use Zone	36'5" x 28'3" / 1110 cm x 861 cm







# Independent Play | 5-12

We offer a wide range of freestanding activities that are as challenging as they are fun.

# The TurnAcross

This unique playground trolley system features a turning device that children can easily crank to move the gondola back and forth along a rubberized track. The ground level trolley and platform is easy to access, making it a great inclusive design for children of all abilities.

- Promotes cause-and-effect learning
- Ideal for multi-generational play and early childhood environments
- Inclusive of all people, gondola designed as ADA transfer point







MBT-611 Deluxe TurnAcross Compact

Description	Conditioned Wood	Recycled Metal & Plastic	Capacity	Space Required	Fall Height
TurnAcross Compact	BT-606	MBT-606	10-12	32'0" x 20'6" / 975 cm x 625 cm	4'5" / 135 cm
Deluxe TurnAcross	BT-610	MBT-610	10-12	37'6" x 21'0" / 1143cm x 640 cm	4'5" / 135 cm
Deluxe TurnAcross Compact	BT-611	MBT-611	10-12	32'6" x 20'6" / 991 cm x 625 cm	4′5″ / 135 cm
TurnAcross Open Ended	BT-612	MBT-612	6-8	32'1" x 20'7" / 978 cm x 628 cm	4′5″ / 135 cm

# Dynamic Motion

Bigloys A PLAYCORE company

To view all BigToys and Earlyworks color palettes, please turn to page **EW48**. warning: Installation over a hard surface such as concrete, asphalt, or packed earth may result in serious injury from falls.



#### Upper Body Muscle Group

Arm strength including grip strength and hand-eye coordination



#### Core Muscle Group

A strong torso is essential for good posture and balance



Cardiovascular Exercise

Overall caloric

#### ME05 Rock 'n Cross™

The Rock 'n Cross combines a multi-rider teeter-totter with a dynamic overhead challenge.

- Roller coaster technology of machined aluminum wheel housings with durable polyurethane wheels
- Smooth operation and durability from steel support pipes, primed and coated with Teflon®-based powder coating
- Long-life heavy duty coil springs that never compress more than 50%
- Inground installation

Model Number	ME05
Capacity	2-7
Space Required	25′6″ x 17′ / 777 cm x 518 cm
Fall Height	7'8" / 234 cm



#### Overall Stability and Balance

Helps prevent injury and strengthen all muscle groups





The complex interlinked motion of the EpiCenter promotes cooperation, develops balance and core strength, and is loads of fun!

Model Number	ME08
Capacity	4-5
Space Required	25'0" x 25'0" / 762 cm x 762 cm
Fall Height	2'0" / 61 cm



BT-002 Whirl & Twirl and BT-003 (w/clicking sound)

This freestanding spinner features a tilted design allowing children to spin independently or with assistance from a friend. Meets ASTM standards for ages 2-5 or 5-12 years.

Model Number	BT-002, BT-003 w/clicker
Capacity	1-2
Space Required	15′7″ × 15′7″
Fall Height	20" / 610cm



MBT-410 Synchro Spinner

The Synchro Spinner's superior, sealed bearing system provides a smooth spinning motion that children can't get enough of. Kids quickly learn to control the speed of their spin, by leaning closer or farther away from the center pole of this playground favorite.



EC-625 Moving Tunnels

Combine rocking with climbing or crawling and you'll see what great activities the moving tunnels bring to the playground.



MBT-427 Sport Board

Playground surfers will appreciate the ample size and non-slip surface of the Sport Board. Multiple riders will enjoy challenging each other to see who can stay on the longest.



MBT-430 SynchroPod

The SynchroPod's tilted axis allows children to control their speed and keep the spinning movement going by changing their upper body position on the Pod's seat. Integrated handles and smooth rolling bearings provide a fun and secure ride.



MBT-423 Sport Disk

Simple, yet exciting, the Sport Disk offers a single-user balance challenge for older kids who have outgrown traditional "spring riders." Footing platform features a non-slip surface.



BT-441 Cyclone

Kid-powered rotation provides sensory development and is physically challenging. This innovative ride is inspired by an upside-down merry-go-round. Available in standard and mini versions.



BT-440 Mini Cyclone

Model	Description	Capacity	Space Required	Fall Height
MBT-410	Synchro Spinner	2	14'0" x 14'0" / 427 cm x 427 cm	1'6" / 46 cm
MBT-427	Sport Board	2-3	19'0" x 15'0" / 579 cm x 457 cm	11" /28 cm
MBT-423	Sport Disk	1	15'6" x 15'6" / 472 cm x 472 cm	10" / 25cm
EC-625	Moving Tunnels	5	24'0" x 18'0" / 732 cm x 549 cm	3′5″ / 104 cm
MBT-430	SynchroPod	1	14'0" X 14'0" / 427 cm x 427 cm	1′7″ / 48 cm
BT-441	Cyclone	5-6	18'2" / 554 cm diameter	5'2" / 158 cm
BT-440	Mini Cyclone	3-4	16'4" / 498 cm diameter	5'2" / 158 cm

# ynamic Motion

To view all BigToys and Earlyworks color palettes, please turn to page EW48. WARNING: Installation over a hard surface such as concrete, asphalt, or packed earth may result in serious injury from falls.

(855) 585-4636 | sales@theplaygrounddepot.com











MBT-314-2

MBT-314

MBT-318-8

Description	Conditioned Wood	Recycled Metal & Plastic	Capacity	Space Required	Fall Height
Climbing Wall	BT-314	MBT-314	6-8	17'2" x 14'9" / 523 cm x 450 cm	5'9" / 175 cm
Climbing Wall	BT-314-2	MBT-314-2	14-17	21'10" x 15'5" / 665 cm x 470 cm	5'9" / 175 cm
Climbing Wall	BT-314-8	MBT-314-8	10-12	18'6" x 18'6" / 564 cm x 564 cm	5'9" / 175 cm
Climbing Wall	BT-318	MBT-318	14-16	22' x 14'6" / 671 cm x 442 cm	5'9" / 175 cm
Playshell Fort	N/A	BT-268	12-14	20'7" x 20'7" / 627 cm x 627 cm	5′6″ / 178 cm
PlayShell Circular Climber	N/A	BT-278	12-14	20'8" x 20'8" / 630 cm x 630 cm	2'6" / 76 cm
PlayShell Amphitheater	N/A	BT-254	17-20	31′5″ x 29′4″ / 958 cm x 894 cm	4'6" / 137 cm



Available in a variety of configurations, our Climbing Wall offers a sturdy climbing activity made from the same durable components as the structural system found on BigToys combination structures. All Climbing Wall configurations are available in conditioned wood or recycled metal. For more Climbing Wall options visit **www.BigToys.com** 



BT-268 PlayShell Fort

Designed to serve as a climbing activity or socializing space, our PlayShell Fort is a versatile way to provide intellectual and physical development.

Many other Playshell configurations can be created to fit a unique space and budget. Ask your Sales Representative.



BT-278 PlayShell Circular Climber

Think of the Circular Climber as an endless traverse event. The round shape offers a multi-level activity that builds balance and hand-eye coordination



BT-254 PlayShell Amphitheater

BigToys' unique PlayShells are connected to offer seating for an outdoor classroom or a challenging linked climbing activity.



## **NatureROCKS®**

#### A boulder way to play!™

Constructed of Glass Fiber Reinforced Concrete (GFRC), NatureROCKS® Climbing Boulders are artfully designed from real rock outcroppings and hand-painted to look and feel like natural stone.

Model	Description	Capacity	Space Required	Ages
5TSL	Tree Slices ( Includes 2 small and 3 large steps)	5	13'9" x 21'7" / 419 cm x 658 cm	2-5 or 5-12
UP501	Stepping Boulders (Includes 2 small and 1 large Boulder)	3	13'11" x 20'0" /424 cm x 610 cm	5-12
3SB	Stepping Boulders (Includes 3 small Boulders) (not shown)	3	13'11" x 20'0" /424 cm x 610 cm	2-5
4LB	4' Log Bench	3-4	4'0" x 2'0" / 122 cm x 61 cm	N/A
6LB	6' Log Bench (not shown)	5-6	6′0″ x 2′0″ / 183 cm x 61 cm	N/A
8FT	8' Fallen Tree Balance Beam	5-6	13'3" x 20'1" / 404 cm x 612 cm	N/A
4HL	4' Half Log Beam (not shown)	3-4	16'0" x 14'0" / 488 cm x 427 cm	2-5 or 5-12
6HL	6' Half Log Beam	5-6	18'0" x 14'0" / 550 cm x 427 cm	2-5 or 5-12
UP500	Tree Stumps (Includes 1 small, 1 medium, and 1 large Stump) not shown	3	19'0" x 13'4" / 579 cm x 406 cm	5-12
3TST	Tree Stumps (Includes 2 small and 1 medium Stump)	3	18'8" x 13'4" / 569 cm x 406 cm	2-5
4LT	4' Log Tunnel	4-5	15'5" x 15'8" / 470 cm x 478 cm	2-5 or 5-12
6LT	6' Log Tunnel (not shown)	6-8	18'0" x 15'4" / 550 cm x 467 cm	2-5 or 5-12
5ST	Stepping Turtles	5	13'0" x 10'0" / 396 cm x 305 cm	2-5 or 5-12





**5TSL** Tree Slices

**UP501** Stepping Boulders



4LB Log Bench



**8FT** Fallen Tree Balance Beam



**6HL** Half Log Beam



**3TST** Tree Stumps



**4LT** Log Tunnel



**5ST** Stepping Turtles

**BT50** 



**SND-SM** Small Sandstone Boulder



**SND-MD** Medium Sandstone Boulder

**SND-LG** Large Sandstone Boulder



**GRN-SM** Small Granite Boulder



**GRN-MD** Medium Granite Boulder



**GRN-LG** Large Granite Boulder

Model	Description	Capacity	Space Required	Ages	Height
SND-SM	Small Sandstone Boulder	2-3	18'1" x 17'7" / 549 cm x 536 cm	2-5 or 5-12	3'0" / 91 cm
SND-MD	Medium Sandstone Boulder	4-5	18'6" x 17'0" / 564 cm x 518 cm	5-12	5'0" / 152 cm
SND-LG	Large Sandstone Boulder	6-8	19'7" x 17'5" / 597 cm x 518 cm	5-12	8'0" / 244 cm
GRN-SM	Small Granite Boulder	2-3	16'10" x 17'7" / 513 cm x 536 cm	2-5 or 5-12	3′0″ / 91 cm
GRN-MD	Medium Granite Boulder	4-5	20'4" x 17'9" / 620 cm x 541 cm	5-12	6'0" / 183 cm
GRN-LG	Large Granite Boulder	6-8	19'5" x 21'8" / 592 cm x 66 0 cm	5-12	8'0" / 244 cm

Contact your local representative for more information on NatureROCKS Boulders and play elements

## Boulders





Spider Mountain

Add an extra challenge to NatureROCKS® Boulders with climbing nets! Durable nets are attached to boulders or log posts to create a unique and fun nature play climbing area.



Pike's Peak



Mount Hayden



Sierra Nevada



Mount McKinley




The Rockies

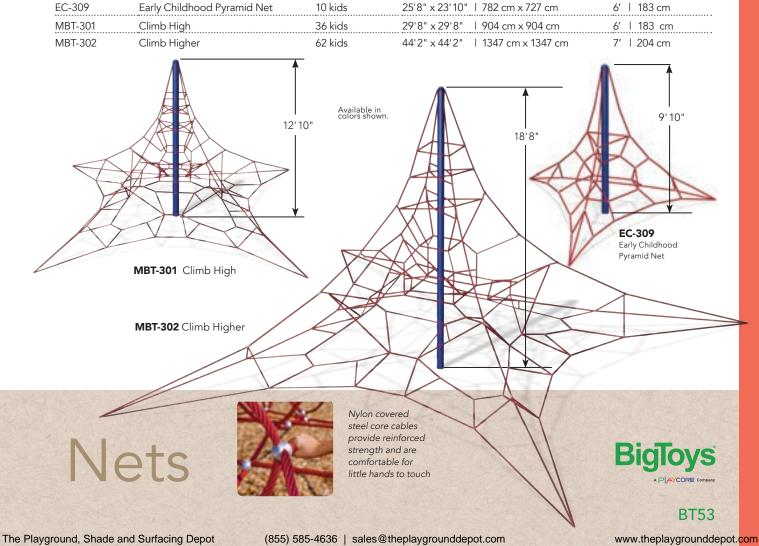


Cascade Range

Model	Description	Capacity	Ages	Height
UP-502	Spider Mountain	6-8	5-12	6'0" / 183 cm
UP-503	Pike's Peak	3-4	5-12	3'0" / 91 cm
UP-504	Mount Hayden	6-7	5-12	5'0" / 152 cm
UP-505	Sierra Nevada	12-14	5-12	8'0" / 244 cm
UP-506	Mount McKinley	6-7	5-12	6'0" / 183 cm
UP-507	The Rockies	6-7	5-12	5'0" / 152 cm
UP-508	Cascade Range	16-18	5-12	8'0" / 244 cm

## **Netted Boulders**





#### Overhead Activities for Ages 5-12

BigToys offers a wide range of overhead activities that are as challenging as they are fun. We pride ourselves in designing play events that develop children's upper body strength, coordination and self esteem.



MBT-124 Chinning Bars

This playground favorite promotes upper body strength as children suspend themselves by their arms and propel their body weight using a to-fro motion.



MBT-457 Trackride

BigToys' industrial grade rollers surpass competitors in quality and durability.



MBT-366 Handring Maze

The Handring Maze is a challenging overhead climber, requiring precise timing as children cross from one ring to the next. Promotes dramatic play as children imagine they are circus acrobats or jungle monkeys.



MBT-499 PushPull

The challenge is to pull the opposite rider up while holding on to the bar yourself.

Description	Conditioned Wood	Recycled Metal & Plastic	Capacity	Space Required	Fall Height
Chinning Bars	BT-124	MBT-124	6-8	28'6" x 12'6" / 869 cm x 381 cm	5'3" / 160 cm
Trackride	BT-457	MBT-457	6-8	16'6" x 23'0" / 503 cm x 701 cm	6'10" / 208 cm
Handring Maze	BT-366	MBT-366	10-12	27'0" x 18'0" / 823 cm x 550 cm	5'9" / 175 cm
Handring Traverse (not shown)	BT-376	MBT-376	3-4	27'0" x 16'6" / 823 cm x 503 cm	6'11" / 211 cm
Handring Traverse (not shown)	BT-396	MBT-396	8-10	18'0" x 42'6" / 549 cm x 1,295 cm	6'11" / 211 cm
PushPull	BT-499	MBT-499	2-4	18'0" x 15'6" / 549 cm x 472 cm	6'7" / 201 cm

## Overhead



MBT-566 Overhead Curved Ladder

The sweeping curve of this overhead ladder reflects the architectural curved detail found throughout BigToys designs, which offers upper body development in any play environment.



MBT-516 Overhead Wave Ladder The Overhead Wave Ladder provides a great gross-motor challenge in addition to upper-body strengthening.



MBT-776 SkyGame<sup>™</sup> 3 Rail

The BigToys SkyGame may be the most challenging and rewarding overhead event on the playground. Users must lift and push the handholds along the rails to move from end to end, much like a hand-over-hand activity.



Our 5 Rail  $\mbox{SkyGame}$  offers the same challenging activity as the 3 Rail SkyGame version, but with room for more kids to play together.

Description	Conditioned Wood	Recycled Metal & Plastic	Capacity	Space Required	Fall Height
Overhead Wave Ladder	BT-516	MBT-516	6-8	16'6" x 27'0" / 503 cm x 823 cm	6'8" / 203 cm
Overhead Curved Ladder	BT-566	MBT-566	10-12	30'0" x 21'6" / 914 cm x 655 cm	6'0" / 183 cm
SkyGame 3 Rail	BT-776	MBT-776	4-6	22'0" x 29'6" / 671 cm x 899 cm	6'9" / 206 cm
SkyGame 5 Rail	BT-786	MBT-786	6-8	22'0" x 29'6" / 671 cm x 899 cm	6'9" / 206 cm





MBT-535 PlayPod Traverse Compact



**BT-520** PlayPod Maze Compact PlayPods arranged at varying heights



MBT-530 PlayPod Maze Curved



**MBT-525** PlayPod Maze 1'6", 2'0", & 2'6" deck height

MBT-545 PlayPod Traverse Curved

The unique repeating curve found on BigToys is used here to give a new twist to the PlayPod Traverse.



#### MEC-105 Balance Beam

Children build confidence as they learn to use stabilizer muscles while crossing the Balance Beam.



PlayPod Pedestals

PlayPod Pedestals are commonly used as seats in quiet spaces and for linking activities together in a series of steps. PlayPods are available in various colors and heights of 6", 12", 18", and 24".

11-009	6" / 15 cm PlayPod
11-010	12" / 30 cm PlayPod
11-011	18" / 46 cm PlayPod
11-012	24" / 61 cm PlayPod

25'6" x 22'0" / 777 cm x 671 cm

24'6" x 18'0" / 747 cm x 549 cm

24'0" x 16'6" / 732 cm x 503 cm

26'0" x 20'6" / 793 cm x 625 cm

Children develop balance by tightrope walking and balancing themselves on one of three chains.



MBT-530

MBT-525

MBT-540

MBT-545

11-13

9-10

5-10

5-7

## Traversing

**BigToys** 

BT-530

BT-525

BT-540

BT-545

2'6" / 76 cm

2'6" / 76 cm

2'6" / 76 cm

2'6" / 76 cm

PlayPod Maze Curved

PlayPod Traverse (not shown)

PlayPod Traverse Curved

PlayPod Maze

Swings provide sensory and vestibular development. Choose infant seats for young children or belt seats for younger kids. Our swings are uniquely designed with 6" upright posts to coordinate with BigToys playground equipment and provide extra stability.

Model Description	ASTM Use Zone	Top Rail O.D.
86018 Inline Single Bay Swing 8'	30'4" x 23'4" / 974 cm x 711 cm	3.5"   9 cm
86019 Additional Bay 8'	Use zones depend on number of bays added	3.5"   9 cm
86020 Accessible Inline Single Bay Swing 8'	Use zones depend on number of bays added	3.5"   9 cm
86021 Accessible Additional Bay 8'	Use zones depend on number of bays added	3.5"   9 cm
86022 Inline Single Bay Swing 10'	38'6" x 23'4" / 1173 cm x 716 cm	3.5"   9 cm
86023 Additional Bay 10'	Use zones depend on number of bays added	3.5"   9 cm



86018 Inline Single Bay 8'



86022 Inline Single Bay 10' with (2) 86019 Additional 8'

\*Swings and chains are sold separately



86022 Inline Single Bay 10' with (2) 86023 Additional Bay 10'



BT-205 Single Orb Swing

Model	Description	Capacity	Space Required	Top Rail O.D.
BT-205	Single Orb Swing	1	28'0" x 23'7" 853 cm x 718 cm	5"   13 cm
BT-206	Double Orb Swing	1	28'0" x 34'8" 853 cm x 1056 cm	5"   13 cm









Large Made-for-Me Ages 5-12



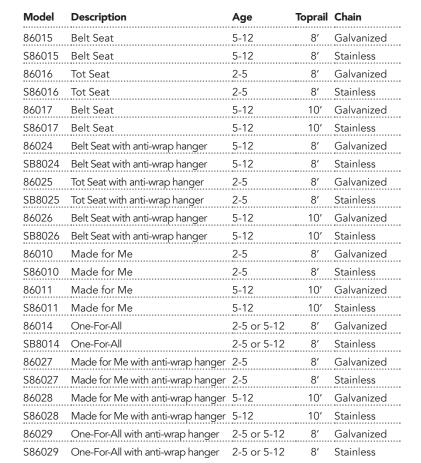
Tot Seat



**Belt Seat** 



One-for-All Optional strap is available for the One-for-All seat



Model	Description	Dimensions	
209426	Medium Duty Wear Mat	36" x 36" x 3/4"	91 cm x 91 cm x 2 cm
161292	Heavy Duty Wear mat	48" x 48" x 1"	122 cm x 122 cm x 3 cm



BT-204 Tire Swing with 8' High Beam Seat & chains included.



86000 To-Fro Swing with 8' High Beam Seat & chains included.



209426 Medium Duty Wear Mat

Description	Conditioned Wood	Recycled Metal & Plastic	Age	ASTM Use Zon	e	Top Rail
Tire Swing	BT-204	MBT-204	2-5 or 5-12	21'0" x 27'0"	640 cm x 823 cm	8′
To-Fro Swing w/ Belt Seats	86000	86001	2-5 or 5-12	30'8" x 23'6"	934 cm x 716 cm	8′
To-Fro Swing w/ Tot Seats	86002	86003	2-5 or 5-12	30'8" x 23'6"	934 cm x 716 cm	8′



1866.814.8697



**BT-260** Chatter Bug Give children the opportunity to rest and gather with their friends.

	Y		
	1	*	1
RT-26/ Funny Bonos		A STATE OF THE STA	STATE OF

BT-264 Funny Bones Create cozy spaces where children can play independently or with a friend.

Model	Description	Capacity	Space Required	Fall Height
BT-260	Chatter Bug	3 kids	19'6" x 16'0"   579 cm x 488 cm	1'11"   58 cm
BT-264	Funny Bones	6-8 kids	26'2" x 29'11"   789 cm x 912 cm	2'10"   86 cm



**MBT-100** Invent-a-Game Inspire hours of cooperative play with six unique activities that allow kids to invent their own games that get them moving and having fun on the playground!

# Social Play

**BT60** 



Black only. Available in both 8" and 12" heights. Each timber includes 1 stake.



Bring the look of nature to your playground. The log themed curb is a perfect addition. Available in 12" Height. Brown only.

Model

Z99111

Z99112

Z99113



**Park Timber** 



Park Timber Adapter

Allows a smooth transition between different fall height requirement zones. Available in LEFT and RIGHT versions.



**Park Timber Connector** 

Joins two regular timbers to create lengths to fit within any space. Available in 8" and 12" heights



Metal footers can be added to any wood

structure to increase the longevity of the structure. The discrete design will not detract from the organic look of the structure.

Description

21" Tall Metal Footer

33" Tall Metal Footer

45" Tall Metal Footer

-	
TAC Accessible Park Timber Connects to Park Timbers to allow for easy access to the Dayagound, Works with both 8" and 12" Park Timbers.	

1 1 1 1 1 1 1 1 1 1 1 1 1 1 1 1 1 1 1	
<b>PTAC</b> Accessible Park Timber Connects to Park Timbers to allow for easy access to the playground. Works with both 8" and 12" Park Timbers.	
Madel Description Dimensions	

Model	Description	Dimensions	
PT412	12" High Park Timber	4'0" x 1'0"x 0'3.5"	122 cm x 30 cm x 9 cm
PT48	8" High Park Timber	4'0" x 0'8"x 0'3.5"	122 cm x 20 cm x 9 cm
PTLA	Park Timber LEFT Adapter	=	
PTRA	Park Timber RIGHT Adapter	=	
PT8C	8" High Park Timber Connector	0'8" Tall	20 cm
PT12C	12" High Park Timber Connector	0'12" Tall	30 cm
PTAC	Accessible Park Timber	<u>-</u>	
PTAC1	Accessible Park Timber w/adapters	-	
NCB	12" Nature Curb Brown	4'0" x 1'0"x 0'3.5"	122 cm x 30 cm x 9 cm
NCBL	12" Nature Curb Brown LEFT	4'0" x 1'0"x 0'3.5"	122 cm x 30 cm x 9 cm
NCBR	2" Nature Curb Brown RIGHT	4'0" x 1'0"x 0'3.5"	122 cm x 30 cm x 9 cm
NCBAC	Accessible Nature Curb Brown	-	



#### Geo Composite Drainage System

Drainage is an important part of playgound design to prevent puddles and erosion. Our drainage systems were developed specifically to prevent playground drainage issues.

Model	Description
161293	75' roll
161294	150' roll

#### Geotextile Fabric

Geotextile Fabric is a water permeable fabric that creates a barrier between loose-fill surfacing and the earth below. The specially designed fabric helps keep surfacing in place and prevents clogging of drainage systems.

Model	Description
161291	1,125 Square foot roll, 3' wide
	2,250 Square foot roll, 6' wide

# Surfacing Accessories BigToys

